### VALLEY CLEAN ENERGY ALLIANCE

### Staff Report – Item 9

**TO:** Valley Clean Energy Alliance Board of Directors

FROM: Mitch Sears, Interim General Manager, VCEA

**SUBJECT:** Customer Enrollment Update (Information)

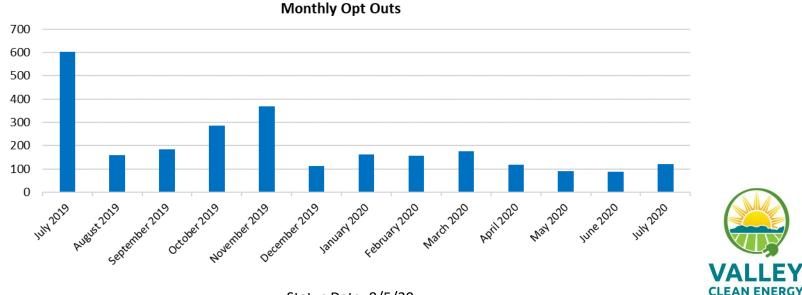
**DATE:** August 13, 2020

#### RECOMMENDATION

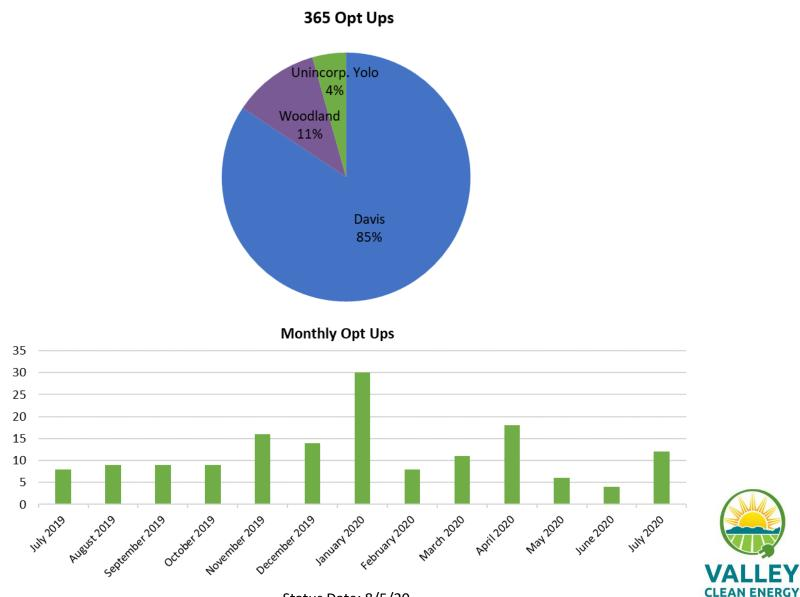
Receive and review the attached Customer Enrollment update as of August 5, 2020.

|                    | Davis  | Woodland | Yolo Co | Total  | Ag    | Commercial | Industrial | Residential |
|--------------------|--------|----------|---------|--------|-------|------------|------------|-------------|
| VCEA customers     | 26,794 | 20,016   | 10,381  | 57,191 | 1,845 | 5,838      | 6          | 49,502      |
| Eligible customers | 28,681 | 23,109   | 12,069  | 63,859 | 2,155 | 6,493      | 7          | 55,204      |
| Participation Rate | 93%    | 87%      | 86%     | 90%    | 86%   | 90%        | 86%        | 90%         |

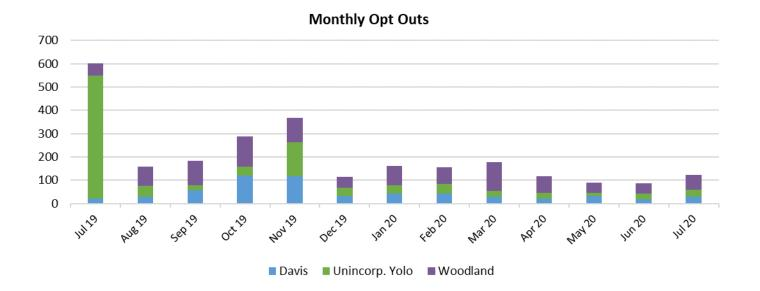
• There are currently 2,544 NEM customers not included in this table. They will enroll throughout the remainder of 2020.



Status Date: 8/5/20



Status Date: 8/5/20



Monthly Opt Ups 35 30 25 20 15 10 5 0 sep 19 Mar20 AUB19 NOV 19 Declas Nay 20 14129 octhy Jan 20 4eb20 API20 14/20 14120 Unincorp. Yolo Woodland Davis

CLEAN ENERGY

Status Date: 8/5/20

