VALLEY CLEAN ENERGY ALLIANCE

Staff Report – Item 9

TO: Valley Clean Energy Alliance Board of Directors

FROM: Mitch Sears, Interim General Manager, VCEA

SUBJECT: Customer Enrollment Update (Information)

DATE: October 8, 2020

RECOMMENDATION

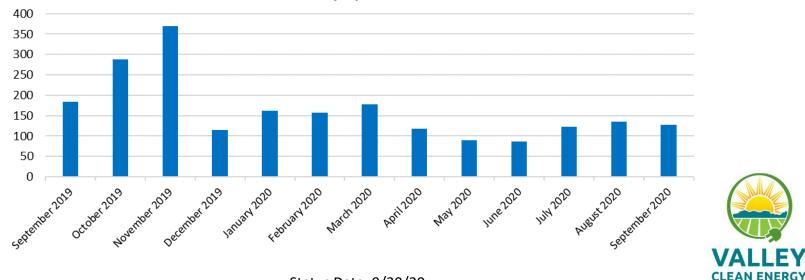
Receive and review the attached Customer Enrollment update as of September 30, 2020.

	Davis	Woodland	Yolo Co	Total	Residential	Commercial	Industrial	Ag	NEM	Non-NEM
VCEA customers	26,889	20,218	10,474	57,581	49,884	5,839	6	1,852	7,539	50,042
Eligible customers	28,739	23,322	12,152	64,213	55,535	6,507	7	2,164	8,224	55,989
Participation Rate	94%	87%	86%	90%	90%	90%	86%	86%	92%	89%

• There are currently 1,541 NEM customers not included in this table. They will enroll throughout the remainder of 2020.

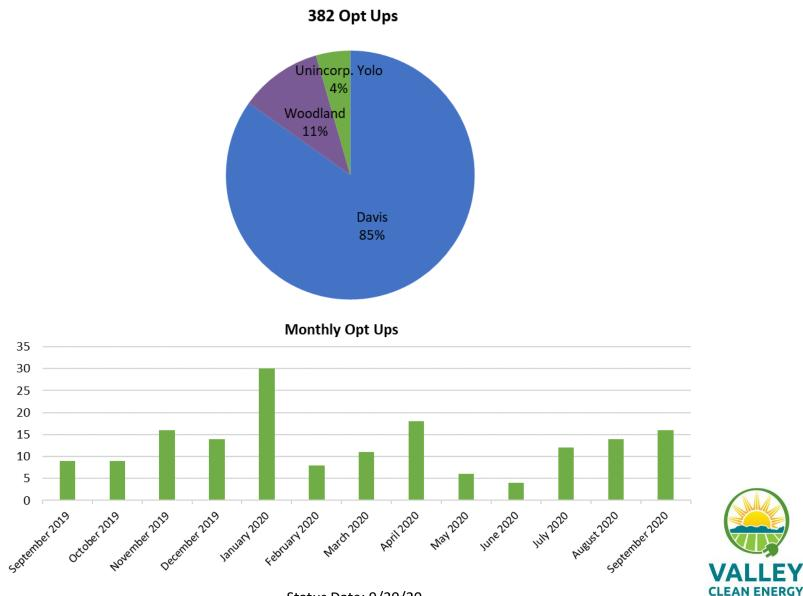
% of Load Opted Out

Residential	Commercial	Industrial	Ag	Total
10%	10%	14%	14%	11%

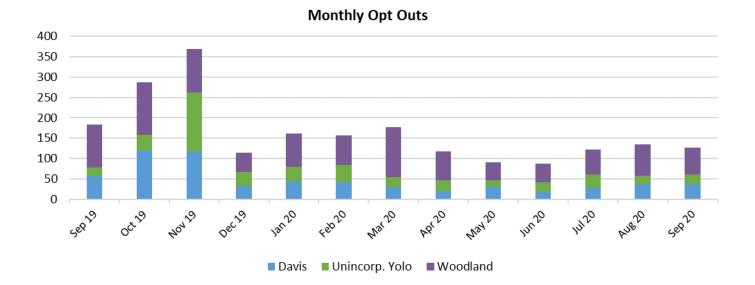


Monthly Opt Outs

Status Date: 9/30/20



Status Date: 9/30/20



Monthly Opt Ups 35 30 25 20 15 10 5 0 NOVIO sep 29 002,79 Declas Jan 20 4eb20 Mar 20 A9120 May 20 14020 sep 20 14120 AUB20 Davis Unincorp. Yolo Woodland

Status Date: 9/30/20

.EAN ENERGY

