## **VALLEY CLEAN ENERGY ALLIANCE**

## Staff Report – Item 11

**TO:** Board of Directors

FROM: Rebecca Boyles, Director of Customer Care & Marketing

**SUBJECT:** Quarterly Customer Participation Update (Information)

**DATE:** January 19, 2023

#### **RECOMMENDATION**

Receive and review the attached quarterly Customer Participation update reflecting the time period through December 31, 2022.

# Item 11 – Customer Participation Update

	Davis	Woodland	Winters	Yolo Co	Total	Residential	Commercial	Industrial	Ag	NEM	Non-NEM
VCEA customers	27,792	20,010	2,434	10,554	60,790	52,923	5,978	7	1,882	11,498	49,292
Eligible customers	29,183	23,321	2,821	12,179	67,504	58,684	6,661	7	2,152	12,880	54,624
Participation Rate	95%	86%	86%	87%	90%	90%	90%	100%	87%	89%	90%

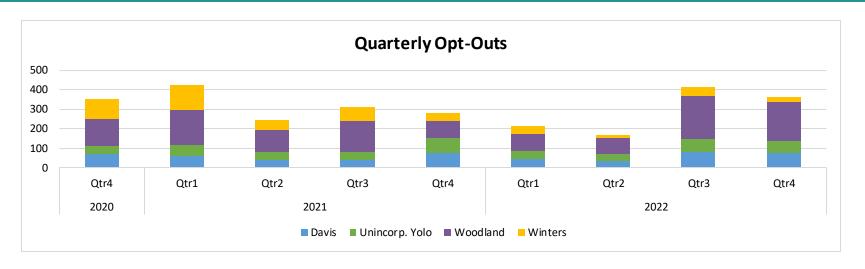
## % of Load Opted Out

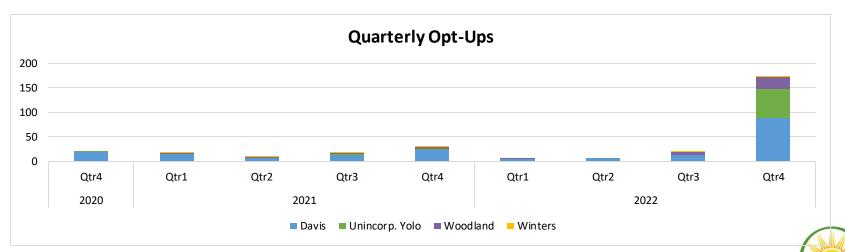
	Davis	Woodland	Winters	Yolo Co	Total	Residential	Commercial	Industrial	Ag	Total
% of Load Opted Out	5%	14%	14%	13%	10%	10%	10%	0%	13%	10%
% of Load Opted Up	1%	0%	0%	1%	1%	1%	3%	0%	0%	1%



Status Date: 1/03/23

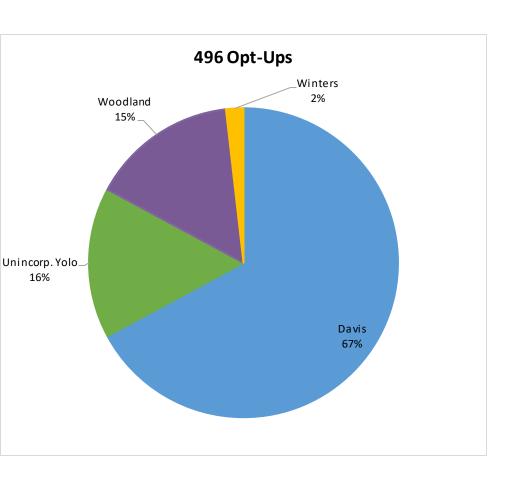
# Item 11 – Customer Participation Update



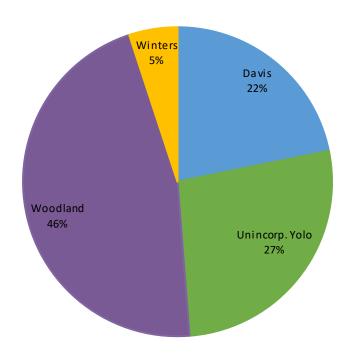


Status Date: 1/03/23

# Item 11 – Customer Participation Update







These pie charts are based on total opt-ups and opt-outs since launch. The percentages in the charts are the percentages of those opt-ups and opt-outs by TOT.



Status Date: 1/03/23